Connecticut

Institute of Museum and Library Services Funding Report: FY 2011 - 2016

The Institute of Museum and Library Services (IMLS) helps ensure that all Americans have access to museum, library, and information services. IMLS is an independent grantmaking agency and the primary source of federal support for the nation's approximately 123,000 libraries and 35,000 museums. The agency supports innovation, lifelong learning, and entrepreneurship, enabling museums and libraries to deliver services that make it possible for communities and individuals to thrive.

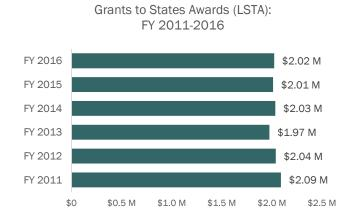
IMLS Investments

IMLS Investments: FY 2011-2016

	# Projects or Awards	Federal Funding	% of Federal \$	Non-Federal Contribution \$	Total \$
Grants to States, Libraries	104 *	\$12,172,619	68%	\$5,600,000 *	\$17,772,619
Competitive Awards to Museums & Libraries	61	\$5,704,527	32%	\$6,649,553	\$12,354,080
Total	165	\$17,877,146	100%	\$12,249,553	\$30,126,699

^{*} FY 2016 data for the Grants to States, Libraries count of projects and non-federal contribution are not yet available. Figures shown here only include FY 2011-2015.

Grants to State Library Administrative Agencies

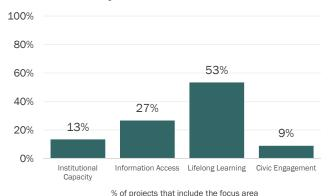


The Library Grants to States Program, supported by the Library Services and Technology Act (LSTA), is IMLS's largest program and provides grants to every state using a population-based formula. State Library Administrative Agencies (SLAAs) provide IMLS with a five-year plan and use subawards and statewide projects to improve library services.

In FY 2014, IMLS's \$2.03 million grant to the SLAA leveraged approximately \$4.37 million in support from the state that year for library services through the SLAA.

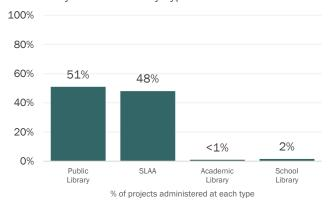
Between FY 2014-2015, over half (53%) of Connecticut's projects focused on improving patrons' lifelong learning, including formal education, general knowledge, and skills. Over a quarter (27%) of projects aimed to improve patrons' information access. About half (51%) of these projects were administered at public libraries, with just under half (48%) administered by the Connecticut SLAA.





(Not mutually exclusive, percentage may sum to greater than 100%.)

Connecticut Grants to States Project Awards by Grantee Library Type: FY 2011-2015



Competitive Awards to Museums and Libraries

IMLS administers competitive grant programs that help museums and libraries offer learning experiences, support community and civic engagement, care for collections, and provide digital access to content. More than \$5.7 million was awarded through 61 grants to libraries and museums in Connecticut in FY 2011-2016, including two National Medals for Museum and Library Service.

Competitive Awards: FY 2011-2016

Sector	# of Awards	Federal \$	% of Federal \$	Non-Federal Contribution \$	Total \$
Libraries	16	\$1,118,648	20%	\$1,180,381	\$2,299,029
Museums	45	\$4,585,879	80%	\$5,469,172	\$10,055,051
Total	61	\$5,704,527	100%	\$6,649,553	\$12,354,080

All Organizations Receiving Competitive Awards

For details about each award, see the Awarded Grants Search at https://www.imls.gov/grants/awarded-grants

- Amistad Center for Art & Culture, Inc.—Hartford, CT
- Artspace—New Haven, CT
- Connecticut Children's Museum, Inc.—New Haven, CT
- Connecticut Landmarks—Hartford, CT
- Connecticut Science Center—Hartford, CT
- Connecticut State Library—Hartford, CT
- Connecticut Zoological Society—Bridgeport, CT
- Fairfield Museum and History Center-Fairfield, CT
- Florence Griswold Museum—Old Lyme, CT
- Harriet Beecher Stowe Center-Hartford, CT
- Hartford Public Library—Hartford, CT
- Hill-Stead Museum—Farmington, CT
- Housatonic Community College Foundation—Bridgeport, CT
- Kent Historical Society—Kent, CT

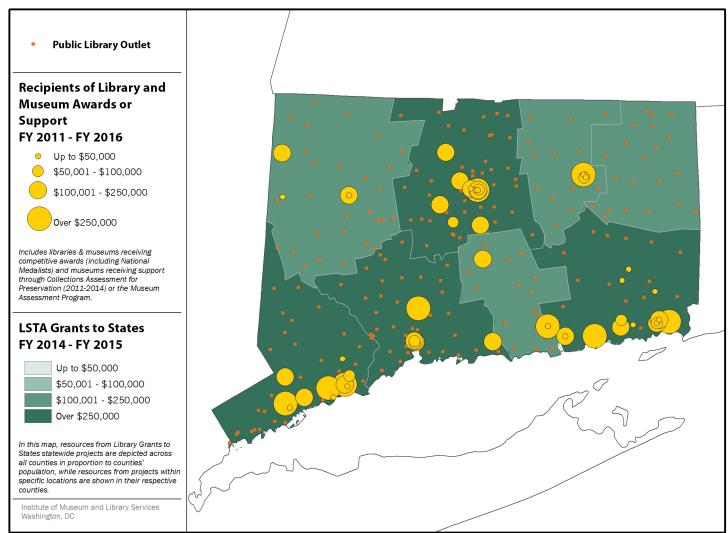
- Litchfield Historical Society—Litchfield, CT
- Lyman Allyn Art Museum-New London, CT
- Mansfield Public School District—Storrs, CT
- Mark Twain Memorial—Hartford, CT
- Mashantucket Pequot Tribal Nation—Mashantucket, CT
- Mohegan Tribe—Uncasville, CT
- Mystic Aquarium—Mystic, CT
- Mystic Seaport Museum, Inc.—Mystic, CT
- Otis Library—Norwich, CT
- Stepping Stones Museum—Norwalk, CT
- Wadsworth Atheneum—Hartford, CT
- Wesleyan University—Middletown, CT
- Westport Library Association, Inc.—Westport, CT
- Yale University—New Haven, CT

Museum Assessment Programs

IMLS funds two museum assessment programs benefiting thousands of primarily small and medium-sized museums. First offered in 1981, the Museum Assessment Program (MAP) helps museums strengthen operations, plan for the future, and meet professional standards. The Collections Assessment for Preservation (CAP) program, initially launched in 1990, provides museums with an analysis of the condition of their collections and building systems to improve the long term care of these community resources. The Connecticut museums participating in MAP or CAP since FY 2011 are:

- Art Museum, University of Saint Joseph—West Hartford, CT
- Avery Memorial Association—Groton, CT
- Ballard Institute and Museum of Puppetry-Storrs, CT
- Children's Museum of Southeastern Connecticut—Niantic, CT
- Connecticut River Museum—Essex, CT
- Dinosaur State Park—Rocky Hill, CT
- Essex Historical Society—Essex, CT
- Fairfield University Art Museum—Fairfield, CT
- Heublein Tower—Simsbury, CT
- Hill-Stead Museum—Farmington, CT
- Housatonic Museum of Art—Bridgeport, CT
- Ireland's Great Hunger Museum—Hamden, CT
- Lockwood Mathews Mansion Museum—Norwalk, CT
 Madison Historical Society—Madison, CT

- New Britain Industrial Museum—New Britain, CT
- New London County Historical Society—New London, CT
- Sharon Historical Society—Sharon, CT
- Stonington Historical Society—Stonington, CT
- Tantaquidgeon Museum-Uncasville, CT
- The Barnum Museum—Bridgeport, CT
- Trumbull Historical Society—Trumbull, CT
- UCONN Historical Costume & Textile Collection—Storrs Mansfield, CT
- William Benton Museum of Art University of Connecticut—Storrs, CT
- Wilton Historical Society—Wilton, CT



Geographic Distribution of IMLS Funds in Connecticut (see below heading "Data Tables" for underlying data)

Data Sources and Notes

- 1. IMLS Investments: Non-Federal Contribution figures for Grants to States based on yearly figures rounded to the nearest \$10,000. Federal funding data for "Grants to States, Libraries," are from the IMLS Applications and Awards Management System (AAMS). Data about number of projects for "Grants to States, Libraries" are from the State Program Report (SPR) system. "Non-Federal Contributions" for "Grants to States, Libraries" are as reported in state/territory Financial Status Reports (FSR) via hardcopy for FY 2011-2013 and in the SPR system for FY 2014-2015. Data about "Competitive Awards to Museums & Libraries" are from IMLS AAMS.
- 2. Grants to State Library Administrative Agencies (SLAA): "Grants to States Awards (LSTA)" data are from IMLS AAMS. For more information about the IMLS Grants to States Program visit: https://www.imls.gov/grants/grants-states. The statutory "maintenance of effort" requirement helps ensure that federal support results in an increased level of library services within the state and that federal dollars do not replace state support over time. Data described in "Grants to States Project Objectives" and "Grants to States Project Awards by Grantee Library Type" charts were reported by states/territories in the SPR system. The majority of states reported this data through the online SPR system beginning in FY 2014; 17 states reported FY 2013 data through this system during its piloting phase. Connecticut did not participate in this pilot. Focal areas are associated with project goals. Definitions of SPR Focal Areas are:
 - Institutional Capacity: Add, improve or update a library function or operation in order to further its effectiveness.
 - Information Access: Improve users' access to information.
 - Lifelong Learning: Improve users' knowledge or abilities beyond basic access to information.
 - Human Services: Improve users' ability to apply information that furthers their personal, family or household circumstances.
 - Employment and Economic Development: Improve users' ability to apply information that furthers the status of their jobs and/or businesses.
 - Civic Engagement: Improve users' ability to engage in their communities.
- 3. **Competitive Awards to Museums and Libraries:** Data are from IMLS AAMS, for more information visit: https://www.imls.gov/grants. For more information on National Medal for Museum and Library Service, see https://www.imls.gov/issues/national-initiatives/national-museum-and-library-service.
- 4. All Organizations Receiving Competitive Awards: Data are from IMLS AAMS, for more information about competitive awards visit: https://www.imls.gov/grants.
- Other Museum-Related Programs: Data are from reports to IMLS from the operators of the CAP and MAP programs. For more information on the MAP program visit: https://www.imls.gov/grants/available/museum-assessment-program-map. For more information on the CAP program visit: https://www.imls.gov/grants/available/collections-assessment-program-cap.
- 6. **Map data**: "Public Library Outlet" locations are from the FY 2014 Public Libraries Survey (PLS). "Libraries & Museums Receiving Awards or Support, FY 2011 FY 2016" are from IMLS AAMS. Data on "LSTA Grants to States" are from SPR.

Data Tables

Grants to States Awards (LSTA): FY 2011-2016

FY 2011	FY 2012	FY 2013	FY 2014	FY 2015	FY 2016
\$2.09 million	\$2.04 million	\$1.97 million	\$2.03 million	\$2.01 million	\$2.02 million

Grants to States Project Award Objectives: FY 2014-2015

Percentage of projects that include the selected focus area (categories are not mutually exclusive and may sum to greater than 100%)

Human	Economic	Civic	Institutional	Information	Lifelong
Services	Development	Engagement	Capacity	Access	Learning
0%	0%	9%	13%	27%	53%

Grants to States Project Awards by Grantee Library Type: FY 2011-2015 Percentage of projects that are administered at the selected library type

Public		Special	Academic	School	Other
Library	SLAA	Library	Library	Library	Library
51%	48%	0%	1%	2%	0%

Geographic Distribution of IMLS Funds in Connecticut Number of public library outlets

Public Library Outlets Count	243
------------------------------	-----

Number of counties receiving LSTA Grants to States resources

Up to \$50,000	0
\$50,001 - \$100,000	0
\$100,001 - \$250,000	4
Over \$250,000	4

Number of recipients of library and museum awards or support

Up to \$50,000	27
\$50,001 - \$100,000	6
\$100,001 - \$250,000	27
Over \$250,000	1