Illinois

Institute of Museum and Library Services Funding Report: FY 2011 - 2016

The Institute of Museum and Library Services (IMLS) helps ensure that all Americans have access to museum, library, and information services. IMLS is an independent grantmaking agency and the primary source of federal support for the nation's approximately 123,000 libraries and 35,000 museums. The agency supports innovation, lifelong learning, and entrepreneurship, enabling museums and libraries to deliver services that make it possible for communities and individuals to thrive.

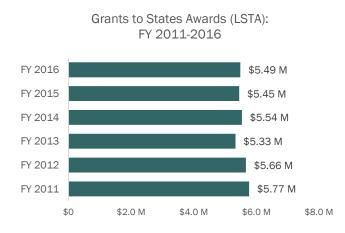
IMLS Investments

IMLS Investments: FY 2011-2016

	# Projects or Awards	Federal Funding	% of Federal \$	Non-Federal Contribution \$	Total \$
Grants to States, Libraries	306 *	\$33,241,232	61%	\$37,560,000 *	\$70,801,232
Competitive Awards to Museums & Libraries	130	\$21,615,910	39%	\$17,916,162	\$39,532,072
Total	436	\$54,857,142	100%	\$55,476,162	\$110,333,304

^{*} FY 2016 data for the Grants to States, Libraries count of projects and non-federal contribution are not yet available. Figures shown here only include FY 2011-2015.

Grants to State Library Administrative Agencies

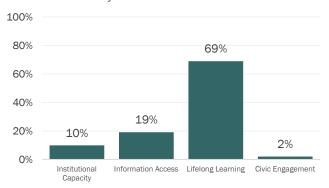


The Library Grants to States Program, supported by the Library Services and Technology Act (LSTA), is IMLS's largest program and provides grants to every state using a population-based formula. State Library Administrative Agencies (SLAAs) provide IMLS with a five-year plan and use subawards and statewide projects to improve library services.

In FY 2014, IMLS's \$5.54 million grant to the SLAA leveraged approximately \$40.39 million in support from the state that year for library services through the SLAA.

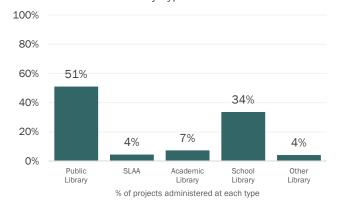
Between FY 2013-2015, more than two-thirds (69%) of Illinois's projects focused on improving patrons' lifelong learning, including formal education, general knowledge, and skills and just under one-fifth (19%) focused on improving patrons' information access. One-in-ten projects aimed to improve libraries' institutional capacity. Just over half (51%) of these projects were administered at public libraries.

Illinois Grants to States Project Award Objectives: FY 2013-2015



% of projects that include the focus area (Not mutually exclusive, percentage may sum to greater than 100%.)

Illinois Grants to States Project Awards by Grantee Library Type: FY 2011-2015



Competitive Awards to Museums and Libraries

IMLS administers competitive grant programs that help museums and libraries offer learning experiences, support community and civic engagement, care for collections, and provide digital access to content. More than \$21.6 million was awarded through 130 grants to libraries and museums in Illinois in FY 2011-2016, including four National Medals for Museum and Library Service.

Competitive Awards: FY 2011-2016

Sector	# of Awards	Federal \$	% of Federal \$	Non-Federal Contribution \$	Total \$
Libraries	55	\$12,588,619	58%	\$6,238,420	\$18,827,039
Museums	75	\$9,027,291	42%	\$11,677,742	\$20,705,033
Total	130	\$21,615,910	100%	\$17,916,162	\$39,532,072

All Organizations Receiving Competitive Awards

For details about each award, see the Awarded Grants Search at https://www.imls.gov/grants/awarded-grants

- Adler Planetarium and Museum—Chicago, IL
- American Library Association—Chicago, IL
- American Theological Library Association—Chicago, IL
- Art Institute of Chicago-Chicago, IL
- Board of Education of City of Chicago—Chicago, IL
- Bronzeville Children's Museum-Chicago, IL
- Brookfield Zoo—Brookfield, IL
- Chicago Architecture Foundation—Chicago, IL
- Chicago Botanic Garden—Glencoe, IL
- Chicago Children's Museum—Chicago, IL
- Chicago History Museum-Chicago, IL
- Chicago Public Library Foundation—Chicago, IL
- City of Berwyn—Berwyn, IL
- Community College District 502-Glen Ellyn, IL
- Dominican University-River Forest, IL
- DuPage Children's Museum-Naperville, IL
- DuSable Museum of African American History—Chicago, IL
- Elgin Area Historical Museum-Elgin, IL
- Elmhurst Art Museum-Elmhurst, IL
- Evergreen Park Public Library—Evergreen Park, IL
- Field Museum of Natural History-Chicago, IL
- Garfield Park Conservatory—Chicago, IL
- Illinois Holocaust Museum and Education Center—Skokie, IL
- Illinois Institute of Technology-Chicago, IL

- Illinois State Library—Springfield, IL
- Illinois State Museum Society—Springfield, IL
- · John G. Shedd Aquarium-Chicago, IL
- Kohl Children's Museum of Greater Chicago—Glenview, IL
- Lincoln Park Zoo-Chicago, IL
- · Lizzadro Museum of Lapidary Art-Elmhurst, IL
- Loyola University Chicago—Chicago, IL
- McHenry County College—Crystal Lake, IL
- Mexican Fine Arts Center Museum—Chicago, IL
- Morton Arboretum—Lisle, IL
- Museum of Contemporary Art, IL—Chicago, IL
- Naper Settlement—Naperville, IL
- National Veterans Art Museum-Chicago, IL
- Northern Illinois University—DeKalb, IL
- Northwestern University-Evanston, IL
- Park Forest Historical Society—Park Forest, IL
- Shorefront N.F.P.—Evanston, IL
- Swedish American Museum-Chicago, IL
- Tinker Swiss Cottage, Inc.—Rockford, IL
- University Museum, Southern Illinois Univ.—Carbondale, IL
- University of Chicago-Chicago, IL
- University of Illinois at Chicago—Chicago, IL
- University of Illinois—Champaign, IL
- Waukegan Public Library—Waukegan, IL

Museum Assessment Programs

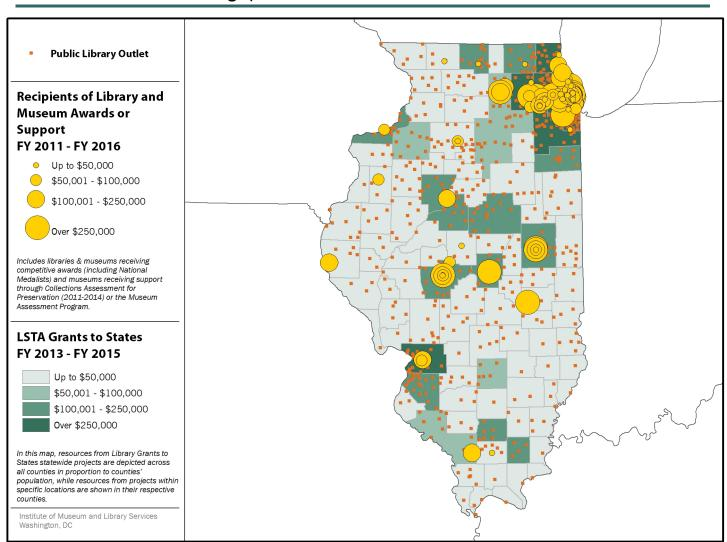
IMLS funds two museum assessment programs benefiting thousands of primarily small and medium-sized museums. First offered in 1981, the Museum Assessment Program (MAP) helps museums strengthen operations, plan for the future, and meet professional standards. The Collections Assessment for Preservation (CAP) program, initially launched in 1990, provides museums with an analysis of the condition of their collections and building systems to improve the long term care of these community resources. The Illinois museums participating in MAP or CAP since FY 2011 are:

- Augustana Teaching Museum of Art—Rock Island, IL
- Aurora Regional Fire Museum—Aurora, IL
- Bureau County Historical Museum—Princeton, IL
- Children's Museum of Illinois—Decatur, IL
- DePaul Art Museum—Chicago, IL
- Douglas-Hart Nature Center—Mattoon, IL
- DuPage County Historical Museum—Wheaton, IL
- Eagle's Nest Art Colony Collection—Oregon, IL
- Fabyan Villa Museum and Japanese Garden-Geneva, IL
- Garfield Park Conservatory—Chicago, IL
- Geneva History Museum-Geneva, IL
- Historical Society of Quincy and Adams County—Quincy, IL
- Iannelli Studios Heritage Center-Park Ridge, IL
- Illinois Holocaust Museum and Education Center—Skokie, IL

- Iroquois County Historical Society—Watseka, IL
- Jane Addams Hull-House Museum University of Illinois at Chicago—Chicago, IL
- Kline Creek Farm-West Chicago, IL
- Lake Forest- Lake Bluff Historical Society—Lake Forest, IL
- Lake Katherine Nature Center and Botanic Gardens—Palos Heights, II
- Lincoln Heritage Museum-Lincoln, IL
- Lizzadro Museum of Lapidary Art—Elmhurst, IL
- Midwest Museum of Natural History—Sycamore, IL
- National Museum of Puerto Rican Arts & Culture—Chicago, IL
- Orpheum Children's Science Museum—Champaign, IL
- Parkland Art Gallery—Champaign, IL
- Peoria Historical Society—Peoria, IL

- Rogers Park West Ridge Museum and Historical Center—Chicago,
- Stephenson County Historical Society Museum—Freeport, IL
- Stewart House Museum—Monmouth, IL
- The 1820 Col. Benjamin Stephenson House-Edwardsville, IL
- The DuSable Museum of African American History-Chicago, IL
- The Museums at Lisle Station Park-Lisle, IL

- University Museum Southern Illinois University Edwardsville— Edwardsville, IL
- Williamson County Historical Society—Marion, IL
- Williamsville Public Library and Museum—Williamsville, IL
- Wilmette Historical Museum-Wilmette, IL
- Winnetka Historical Society—Winnetka, IL



Geographic Distribution of IMLS Funds in Illinois (see below heading "Data Tables" for underlying data)

Data Sources and Notes

- 1. IMLS Investments: Non-Federal Contribution figures for Grants to States based on yearly figures rounded to the nearest \$10,000. Federal funding data for "Grants to States, Libraries," are from the IMLS Applications and Awards Management System (AAMS). Data about number of projects for "Grants to States, Libraries" are from the State Program Report (SPR) system. "Non-Federal Contributions" for "Grants to States, Libraries" are as reported in state/territory Financial Status Reports (FSR) via hardcopy for FY 2011-2013 and in the SPR system for FY 2014-2015. Data about "Competitive Awards to Museums & Libraries" are from IMLS AAMS.
- 2. Grants to State Library Administrative Agencies (SLAA): "Grants to States Awards (LSTA)" data are from IMLS AAMS. For more information about the IMLS Grants to States Program visit: https://www.imls.gov/grants-grants-states. The statutory "maintenance of effort" requirement helps ensure that federal support results in an increased level of library services within the state and that federal dollars do not replace state support over time. Data described in "Grants to States Project Objectives" and "Grants to States Project Awards by Grantee Library Type" charts were reported by states/territories in the SPR system. The majority of states reported this data through the online SPR system beginning in FY 2014; 17 states reported FY 2013 data through this system during its piloting phase. Illinois participated in the piloting of the SPR in FY 2013. Focal areas are associated with project goals. Definitions of SPR Focal Areas are:
 - Institutional Capacity: Add, improve or update a library function or operation in order to further its effectiveness.
 - Information Access: Improve users' access to information.
 - Lifelong Learning: Improve users' knowledge or abilities beyond basic access to information.
 - Human Services: Improve users' ability to apply information that furthers their personal, family or household circumstances.
 - Employment and Economic Development: Improve users' ability to apply information that furthers the status of their jobs and/or businesses.
 - Civic Engagement: Improve users' ability to engage in their communities.
- 3. Competitive Awards to Museums and Libraries: Data are from IMLS AAMS, for more information visit: https://www.imls.gov/grants. For more information on National Medal for Museum and Library Service, see https://www.imls.gov/issues/national-initiatives/national-museum-and-library-service.
- 4. All Organizations Receiving Competitive Awards: Data are from IMLS AAMS, for more information about competitive awards visit: https://www.imls.gov/grants.
- Other Museum-Related Programs: Data are from reports to IMLS from the operators of the CAP and MAP programs. For more information on the MAP program visit: https://www.imls.gov/grants/available/museum-assessment-program-map. For more information on the CAP program visit: https://www.imls.gov/grants/available/collections-assessment-program-cap.
- 6. **Map data**: "Public Library Outlet" locations are from the FY 2014 Public Libraries Survey (PLS). "Libraries & Museums Receiving Awards or Support, FY 2011 FY 2016" are from IMLS AAMS. Data on "LSTA Grants to States" are from SPR.

Data Tables

Grants to States Awards (LSTA): FY 2011-2016

	FY 2011	FY 2012	FY 2013	FY 2014	FY 2015	FY 2016
Г	\$5.77 million	\$5.66 million	\$5.33 million	\$5.54 million	\$5.45 million	\$5.49 million

Grants to States Project Award Objectives: FY 2013-2015

Percentage of projects that include the selected focus area (categories are not mutually exclusive and may sum to greater than 100%)

Human	Economic	Civic	Institutional	Information	Lifelong
Services	Development	Engagement	Capacity	Access	Learning
0%	0%	2%	10%	19%	69%

Grants to States Project Awards by Grantee Library Type: FY 2011-2015 Percentage of projects that are administered at the selected library type

	Public		Special	Academic	School	Other
	Library	SLAA	Library	Library	Library	Library
Γ	51%	4%	0%	7%	34%	4%

Geographic Distribution of IMLS Funds in Illinois Number of public library outlets

Dublic Libror	V Outlete Count	000
Public Librar	y Outlets Count	803

Number of counties receiving LSTA Grants to States resources

Up to \$50,000	76
\$50,001 - \$100,000	7
\$100,001 - \$250,000	13
Over \$250,000	6

Number of recipients of library and museum awards or support

Up to \$50,000	40
\$50,001 - \$100,000	18
\$100,001 - \$250,000	51
Over \$250,000	21