Massachusetts

Institute of Museum and Library Services Funding Report: FY 2011 - 2016

The Institute of Museum and Library Services (IMLS) helps ensure that all Americans have access to museum, library, and information services. IMLS is an independent grantmaking agency and the primary source of federal support for the nation's approximately 123,000 libraries and 35,000 museums. The agency supports innovation, lifelong learning, and entrepreneurship, enabling museums and libraries to deliver services that make it possible for communities and individuals to thrive.

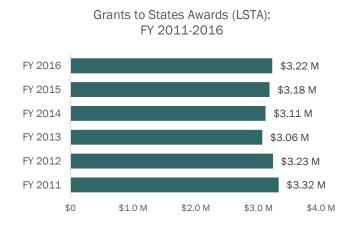
IMLS Investments

IMLS Investments: FY 2011-2016

	# Projects or Awards	Federal Funding	% of Federal \$	Non-Federal Contribution \$	Total \$
Grants to States, Libraries	308 *	\$19,132,629	47%	\$25,080,000 *	\$44,212,629
Competitive Awards to Museums & Libraries	140	\$21,566,064	53%	\$21,406,462	\$42,972,526
Total	448	\$40,698,693	100%	\$46,486,462	\$87,185,155

^{*} FY 2016 data for the Grants to States, Libraries count of projects and non-federal contribution are not yet available. Figures shown here only include FY 2011-2015.

Grants to State Library Administrative Agencies

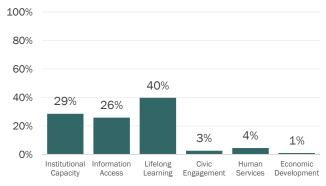


The Library Grants to States Program, supported by the Library Services and Technology Act (LSTA), is IMLS's largest program and provides grants to every state using a population-based formula. State Library Administrative Agencies (SLAAs) provide IMLS with a five-year plan and use subawards and statewide projects to improve library services.

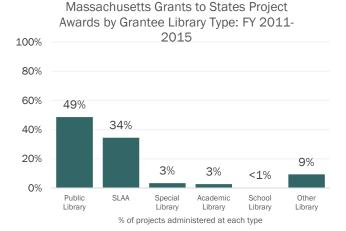
In FY 2014, IMLS's \$3.11 million grant to the SLAA leveraged approximately \$21.33 million in support from the state that year for library services through the SLAA.

Between FY 2013-2015, 40 percent of Massachusetts' projects focused on improving patrons' lifelong learning, including formal education, general knowledge, and skills. Just over one quarter focused on improving libraries' institutional capacity (29%) and on improving patrons' information access (26%). Just under half (49%) of these projects were administered at the Commonwealth's public libraries.





% of projects that include the focus area (Not mutually exclusive, percentage may sum to greater than 100%.)



Feedback and questions may be sent to research@imls.gov

Massachusetts IMLS Funding Report

Competitive Awards to Museums and Libraries

IMLS administers competitive grant programs that help museums and libraries offer learning experiences, support community and civic engagement, care for collections, and provide digital access to content, More than \$21.5 million was awarded through 140 grants to libraries and museums in Massachusetts in FY 2011-2016, including two National Medals for Museum and Library Service.

Competitive Awards: FY 2011-2016

Sector	# of Awards	Federal \$	% of Federal \$	Non-Federal Contribution \$	Total \$
Libraries	27	\$7,919,599	37%	\$3,898,927	\$11,818,526
Museums	113	\$13,646,465	63%	\$17,507,535	\$31,154,000
Total	140	\$21,566,064	100%	\$21,406,462	\$42,972,526

All Organizations Receiving Competitive Awards

For details about each award, see the Awarded Grants Search at https://www.imls.gov/grants/awarded-grants

- American Antiquarian Society-Worcester, MA
- American Textile History Museum-Lowell, MA
- Appalachian Mountain Club-Boston, MA
- Berkshire Museum-Pittsfield, MA
- Boston Children's Museum-Boston, MA
- Brandeis University-Waltham, MA
- Cambridge Historical Society-Cambridge, MA
- Cape Ann Historical Museum-Gloucester, MA
- City of Lynn, Massachusetts-Lynn, MA
- Concord Museum-Concord, MA
- Danforth Museum-Framingham, MA
- Digital Public Library of America (DPLA)-Boston, MA
- Discovery Museums, MA-Acton, MA
- EcoTarium-Worcester, MA
- Eric Carle Museum of Picture Book Art-Amherst, MA
- Fruitlands Museums-Harvard, MA
- FSG, Inc.-Boston, MA
- Garden in the Woods-Framingham, MA
- Gibson Society-Boston, MA
- Gloucester Maritime Heritage Center-Gloucester, MA
- Hancock Shaker Village, Inc.-Pittsfield, MA
- Historic Deerfield, Inc.-Deerfield, MA
- Historic Highfield-Falmouth, MA
- Hitchcock Center for the Environment-Amherst, MA
- Institute of Contemporary Art / Boston-Boston, MA
- Isabella Stewart Gardner Museum-Boston, MA
- Martha's Vineyard Museum-Edgartown, MA
- Mashpee Wampanoag Tribe-Mashpee, MA
- Mass MOCA-North Adams, MA
- Massachusetts Audubon Society-Lincoln, MA
- Massachusetts Historical Society-Boston, MA
- MGH Institute of Health Professions, Inc.-Charlestown, MA
- Mount Holyoke College-South Hadley, MA
- Mt. Auburn Cemetery-Cambridge, MA
- Museum of African American History, Incorporated—Boston,
- Museum of Fine Arts, Boston-Boston, MA

- Museum of Science, Boston-Boston, MA
- Nantucket Historical Association-Nantucket, MA
- National Yiddish Book Center-Amherst, MA
- New Bedford Whaling Museum-New Bedford, MA
- New England Aquarium-Boston, MA
- New England Museum Association-Arlington, MA
- Nichols House Museum, Inc.-Boston, MA
- Norman B. Leventhal Map Center-Boston, MA
- Norman Rockwell Museum-Stockbridge, MA
- Northeast Document Conservation Center-Andover, MA
- Northeastern University-Boston, MA
- Peabody & Essex Museum-Salem, MA
- Plimoth Plantation, Inc.—Plymouth, MA
- Pocumtuck Valley Memorial Association—Deerfield, MA
- President and Fellows of Harvard College—Cambridge, MA
- Reach Out and Read, Inc.-Boston, MA
- Robbins House-Concord, MA
- Scottish Rite Masonic Museum and Library-Lexington, MA
- Simmons College-Boston, MA
- Smith College-Northampton, MA
- Society for the Preservation of New England Antiquities-Boston, MA
- Springfield Museum-Springfield, MA
- Springfield Technical Community College—Springfield, MA
- Sterling And Francine Clark Art Institute-Williamstown, MA
- Third Sector New England-Boston, MA
- Trustees of Amherst College-Amherst, MA
- Trustees of Reservations-Beverly, MA
- Trustees of Tufts College, Inc.-Medford, MA
- U.S.S. Constitution-Boston, MA
- University of Massachusetts, Amherst, Outreach and Continuing Education-Amherst, MA
- Wampanoag Tribe of Gay Head-Aquinnah, MA
- Wellesley College-Wellesley, MA
- WGBH Educational Foundation, Media Library-Boston, MA
- Williams College-Williamstown, MA
- Worcester Art Museum-Worcester, MA

Museum Assessment Programs

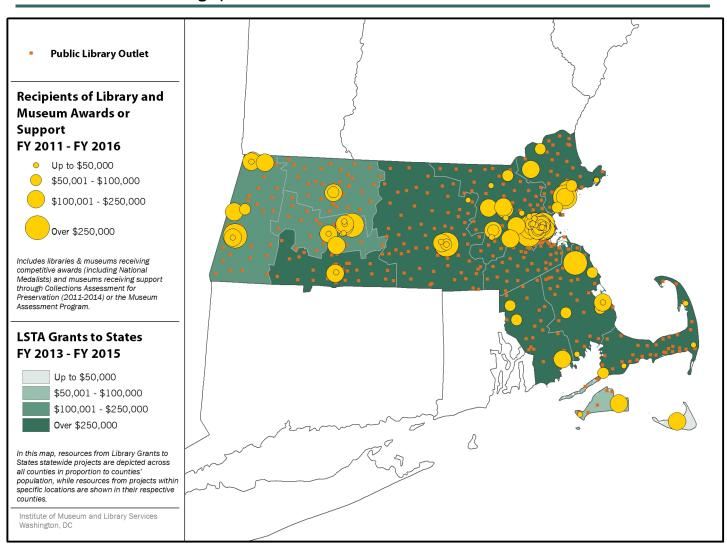
IMLS funds two museum assessment programs benefiting thousands of primarily small and medium-sized museums. First offered in 1981, the Museum Assessment Program (MAP) helps museums strengthen operations, plan for the future, and meet professional standards. The Collections Assessment for Preservation (CAP) program, initially launched in 1990, provides museums with an analysis of the condition of their collections and building systems to improve the long term care of these community resources. The Massachusetts museums participating in MAP or CAP since FY 2011 are:

- 1749 Court House Museum-Plymouth, MA
- Attleboro Area Industrial Museum-Attleboro, MA

- Beverly Historical Society Inc.-Beverly, MA
- Bostonian Society Old State House Museum-Boston, MA

- Buttonwoods Museum Haverhill Historical Society—Haverhill, MA
- Cape Ann Museum-Gloucester, MA
- Carpenter Museum—Rehoboth, MA
- Chatham Marconi Maritime Center-North Chatham, MA
- Chesterwood-Stockbridge, MA
- Cyrus Dallin Art Museum, Inc.—Arlington, MA
- Davis Museum—Wellesley, MA
- Edith Wharton Restoration, Inc. -The Mount—Lenox, MA
- Emily Dickinson Museum-Amherst, MA
- Gibson House Museum-Boston, MA
- Hatfield Historical Museum—Hatfield, MA
- Historic Winslow House Association—Marshfield, MA
- Iris and B. Gerald Cantor Art Gallery-Worcester, MA
- Martha's Vineyard Museum-Edgartown, MA
- Massachusetts Archaeological Society Robbins Museum of Archaeology—Middleboro, MA
- Mattapoisett Historical Society—Mattapoisett, MA

- Mayflower Society Museum—Plymouth, MA
- Metropolitan WaterWorks Museum, Inc.—Chestnut Hill, MA
- Museum of African American History—Boston, MA
- Old Sturbridge Village—Sturbridge, MA
- Peabody Historical Society and Museum—Peabody, MA
- Pilgrim Monument & Provincetown Museum—Provincetown, MA
- Rose Art Museum Brandeis University—Waltham, MA
- Shirley-Eustis House Association-Boston, MA
- South Shore Natural Science Center—Norwell, MA
- Springfield Museums Association—Springfield, MA
- USS Constitution Museum—Boston, MA
- Wellfleet Historical Museum-Wellfleet, MA
- Westford Historical Society & Museum—Westford, MA
- Worcester Natural History Society—Worcester, MA



Geographic Distribution of IMLS Funds in Massachusetts (see below heading "Data Tables" for underlying data)

Data Sources and Notes

- 1. IMLS Investments: Non-Federal Contribution figures for Grants to States based on yearly figures rounded to the nearest \$10,000. Federal funding data for "Grants to States, Libraries," are from the IMLS Applications and Awards Management System (AAMS). Data about number of projects for "Grants to States, Libraries" are from the State Program Report (SPR) system. "Non-Federal Contributions" for "Grants to States, Libraries" are as reported in state/territory Financial Status Reports (FSR) via hardcopy for FY 2011-2013 and in the SPR system for FY 2014-2015. Data about "Competitive Awards to Museums & Libraries" are from IMLS AAMS.
- 2. Grants to State Library Administrative Agencies (SLAA): "Grants to States Awards (LSTA)" data are from IMLS AAMS. For more information about the IMLS Grants to States Program visit: https://www.imls.gov/grants-grants-states. The statutory "maintenance of effort" requirement helps ensure that federal support results in an increased level of library services within the state and that federal dollars do not replace state support over time. Data described in "Grants to States Project Objectives" and "Grants to States Project Awards by Grantee Library Type" charts were reported by states/territories in the SPR system. The majority of states reported this data through the online SPR system beginning in FY 2014; 17 states reported FY 2013 data through this system during its piloting phase. Massachusetts participated in the piloting of the SPR in FY 2013. Focal areas are associated with project goals. Definitions of SPR Focal Areas are:
 - Institutional Capacity: Add, improve or update a library function or operation in order to further its effectiveness.
 - Information Access: Improve users' access to information.
 - Lifelong Learning: Improve users' knowledge or abilities beyond basic access to information.
 - Human Services: Improve users' ability to apply information that furthers their personal, family or household circumstances.
 - Employment and Economic Development: Improve users' ability to apply information that furthers the status of their jobs and/or businesses.
 - Civic Engagement: Improve users' ability to engage in their communities.
- 3. Competitive Awards to Museums and Libraries: Data are from IMLS AAMS, for more information visit: https://www.imls.gov/grants. For more information on National Medal for Museum and Library Service, see https://www.imls.gov/issues/national-initiatives/national-museum-and-library-service.
- 4. All Organizations Receiving Competitive Awards: Data are from IMLS AAMS, for more information about competitive awards visit: https://www.imls.gov/grants.
- Other Museum-Related Programs: Data are from reports to IMLS from the operators of the CAP and MAP programs. For more information on the MAP program visit: https://www.imls.gov/grants/available/museum-assessment-program-map. For more information on the CAP program visit: https://www.imls.gov/grants/available/collections-assessment-program-cap.
- 6. **Map data**: "Public Library Outlet" locations are from the FY 2014 Public Libraries Survey (PLS). "Libraries & Museums Receiving Awards or Support, FY 2011 FY 2016" are from IMLS AAMS. Data on "LSTA Grants to States" are from SPR.

Data Tables

Grants to States Awards (LSTA): FY 2011-2016

FY 2011	FY 2012	FY 2013	FY 2014	FY 2015	FY 2016
\$3.32 million	\$3.23 million	\$3.06 million	\$3.11 million	\$3.18 million	\$3.22 million

Grants to States Project Award Objectives: FY 2013-2015

Percentage of projects that include the selected focus area (categories are not mutually exclusive and may sum to greater than 100%)

Human	Economic	Civic	Institutional	Information	Lifelong
Services	Development	Engagement	Capacity	Access	Learning
4%	1%	3%	29%	26%	40%

Grants to States Project Awards by Grantee Library Type: FY 2011-2015 Percentage of projects that are administered at the selected library type

	Public		Special	Academic	School	Other
	Library	SLAA	Library	Library	Library	Library
Г	49%	34%	3%	3%	0%	9%

Geographic Distribution of IMLS Funds in Massachusetts Number of public library outlets

Public Library Outlets Count 470

Number of counties receiving LSTA Grants to States resources

Up to \$50,000	1
\$50,001 - \$100,000	1
\$100,001 - \$250,000	3
Over \$250,000	9

Number of recipients of library and museum awards or support

Up to \$50,000	34
\$50,001 - \$100,000	20
\$100,001 - \$250,000	73
Over \$250,000	13
Over \$250,000	13