Texas

Institute of Museum and Library Services Funding Report: FY 2011 - 2016

The Institute of Museum and Library Services (IMLS) helps ensure that all Americans have access to museum, library, and information services. IMLS is an independent grantmaking agency and the primary source of federal support for the nation's approximately 123,000 libraries and 35,000 museums. The agency supports innovation, lifelong learning, and entrepreneurship, enabling museums and libraries to deliver services that make it possible for communities and individuals to thrive.

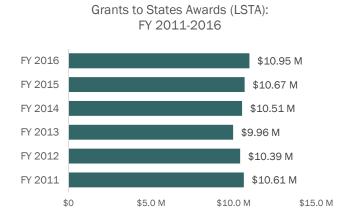
IMLS Investments

IMLS Investments: FY 2011-2016

	# Projects or Awards	Federal Funding	% of Federal \$	Non-Federal Contribution \$	Total \$
Grants to States, Libraries	327 *	\$63,094,108	83%	\$37,040,000 *	\$100,134,108
Competitive Awards to Museums & Libraries	75	\$12,657,835	17%	\$13,306,541	\$25,964,376
Total	402	\$75,751,943	100%	\$50,346,541	\$126,098,484

^{*} FY 2016 data for the Grants to States, Libraries count of projects and non-federal contribution are not yet available. Figures shown here only include FY 2011-2015.

Grants to State Library Administrative Agencies

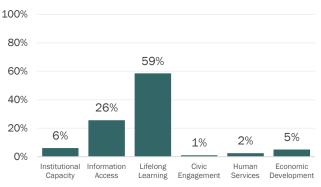


The Library Grants to States Program, supported by the Library Services and Technology Act (LSTA), is IMLS's largest program and provides grants to every state using a population-based formula. State Library Administrative Agencies (SLAAs) provide IMLS with a five-year plan and use subawards and statewide projects to improve library services.

In FY 2014, IMLS's \$10.51 million grant to the SLAA leveraged approximately \$8.70 million in support from the state that year for library services through the SLAA.

Between FY 2014-2015, over half (59%) of Texas's projects focused on improving patrons' lifelong learning, including formal education, general knowledge, and skills. About a quarter (26%) of projects aimed to improve patrons' information access. Nearly two-thirds (62%) of these projects were administered at public libraries.

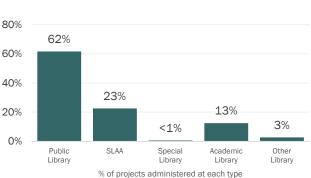




100%

Texas Grants to States Project Awards by

Grantee Library Type: FY 2011-2015



% of projects that include the focus area (Not mutually exclusive, percentage may sum to greater than 100%.)

Competitive Awards to Museums and Libraries

IMLS administers competitive grant programs that help museums and libraries offer learning experiences, support community and civic engagement, care for collections, and provide digital access to content. More than \$12.6 million was awarded through 75 grants to libraries and museums in Texas in FY 2011-2016.

Competitive Awards: FY 2011-2016

Sector	# of Awards	Federal \$	% of Federal \$	Non-Federal Contribution \$	Total \$
Libraries	34	\$6,789,471	54%	\$2,783,519	\$9,572,990
Museums	41	\$5,868,364	46%	\$10,523,022	\$16,391,386
Total	75	\$12,657,835	100%	\$13,306,541	\$25,964,376

All Organizations Receiving Competitive Awards

For details about each award, see the Awarded Grants Search at https://www.imls.gov/grants/awarded-grants

- Alabama-Coushatta Tribe of Texas—Livingston, TX
- Amon Carter Museum of American Art—Fort Worth, TX
- Children's Museum of Houston-Houston, TX
- Chinati Foundation—Marfa, TX
- City of Arlington—Arlington, TX
- City of Austin—Austin, TX
- City of El Paso—El Paso, TX
- Colorado River Alliance—Austin, TX
- Dallas County Heritage Society—Dallas, TX
- Dallas County Historical Foundation—Dallas, TX
- Dallas Museum of Art—Dallas, TX
- Dallas Museum of Natural History—Dallas, TX
- El Paso Area Libraries Consortium—El Paso, TX
- Fort Worth Zoo—Fort Worth, TX
- Friends of the Texas Historical Commission—Austin, TX
- Harrison County Historical Museum—Marshall, TX
- Holocaust Museum Houston—Houston, TX
- Houston Public Library—Houston, TX
- Houston Zoological Gardens—Houston, TX
- International Museum of Arts and Sciences—McAllen, TX

- Mexic Arte Museum—Austin, TX
- Museum of Fine Arts, Houston-Houston, TX
- New Media Centers—Austin, TX
- North East Independent School District—San Antonio, TX
- Perot Museum of Nature and Science-Dallas, TX
- Sam Houston State University—Huntsville, TX
- San Antonio Children's Museum—San Antonio, TX
- San Antonio Museum of Art—San Antonio, TX
- Stephen F. Austin State University—Nacogdoches, TX
- Texas State Preservation Board—Austin, TX
- Texas Tech University—Lubbock, TX
- Texas Woman's University—Denton, TX
- Thinkery—Austin, TX
- Univeristy of Texas at Austin, Office of Sponsored Projects— Austin, TX
- University of Houston-Clear Lake-Houston, TX
- University of North Texas—Denton, TX
- University of Texas at Austin—Austin, TX
- University of Texas at El Paso—El Paso, TX
- Ysleta Del Sur Pueblo—El Paso, TX

Museum Assessment Programs

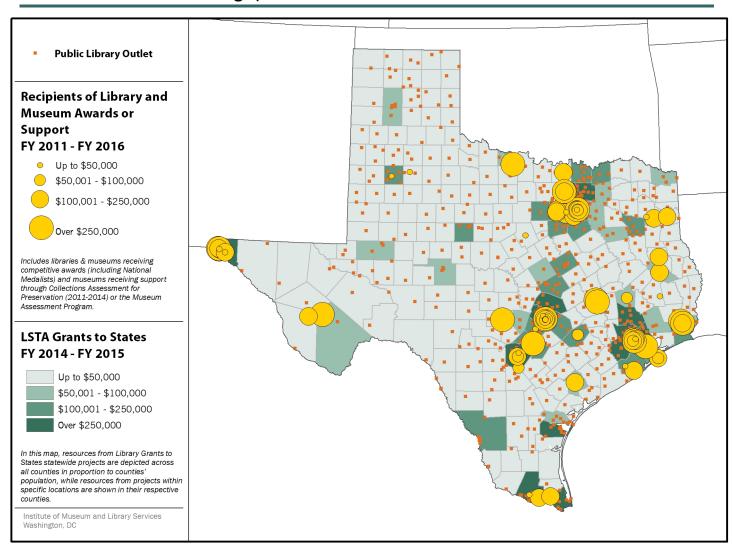
IMLS funds two museum assessment programs benefiting thousands of primarily small and medium-sized museums. First offered in 1981, the Museum Assessment Program (MAP) helps museums strengthen operations, plan for the future, and meet professional standards. The Collections Assessment for Preservation (CAP) program, initially launched in 1990, provides museums with an analysis of the condition of their collections and building systems to improve the long term care of these community resources. The Texas museums participating in MAP or CAP since FY 2011 are:

- American Undersea Warfare Center—Galveston, TX
- Art Museum of Southeast Texas—Beaumont, TX
- Buffalo Soldiers National Museum—Houston, TX
- Calaboose African American History Museum—San Marcos, TX
- Centennial Museum and Chihuahuan Desert Garden-El Paso, TX
- Children's Museum of the Brazos Valley—Bryan, TX
- Columbia Historical Museum—West Columbia, TX
- Denton County Museums—Denton, TX
- El Paso Museum of History—El Paso, TX
- Fire Museum of Texas—Beaumont, TX
- Five Civilized Tribes Museum-Muskogee, TX
- Forsyth Galleries—College Station, TX
- Fort Worth Aviation Museum—Fort Worth, TX
- French Legation Museum—Austin, TX
- Frontera Audubon Society—Weslaco, TX
- Frontiers of Flight Museum—Dallas, TX
- Gillespie County Historical Society/Pioneer Museum— Fredericksburg, TX
- Gregg County Historical Museum—Longview, TX

- Historical Textiles & Apparel Collection University of Texas at Austin—Austin, TX
- Holocaust Museum Houston—Houston, TX
- International Bowling Museum and Hall of Fame—Arlington, TX
- International Museum of Cultures—Duncanville, TX
- J. Wayne Stark Galleries-College Station, TX
- Lake Jackson Historical Museum—Lake Jackson, TX
- Land Heritage Institute—San Antonio, TX
- Mayborn Museum Complex—Waco, TX
- Mexic-Arte Museum—Austin, TX
- Midland County Public Library—Midland, TX
- Morton Museum of Cooke County—Gainesville, TX
- MSC Forsyth Center Galleries—College Station, TX
- Museum of Texas Tech University—Lubbock, TX
- Museum of the Big Bend Sul Ross State University—Alpine, TX
- Naranjo Museum of Natural History—Lufkin, TX
- National Museum of the Pacific War—Fredericksburg, TX
- National Scouting Museum—Irving, TX

- Northside Independent School District School Museum Association—San Antonio, TX
- Ralls Historical Museum—Ralls, TX
- Rio Grande Valley Museum Association—Harlingen, TX
- Rosenberg Library & Museum—Galveston, TX
- Sophienburg Museum & Archives—New Braunfels, TX
- Stanlee & Gerald Rubin Center for the Visual Arts, University of Texas—El Paso, TX
- Stephenville Historical House Museum—Stephenville, TX
- Texas Quilt Museum—La Grange, TX
- The Chinati Foundation—Marfa, TX

- The Gladewater Museum—Gladewater, TX
- The Grace Museum—Abilene, TX
- The Printing Museum—Houston, TX
- The Sophienburg New Braunfels Archives and Museum of History— New Braunfels, TX
- Victoria Preservation-Victoria, TX
- Wichita Falls Museum of Art at Midwestern State University— Wichita Falls, TX



Geographic Distribution of IMLS Funds in Texas (see below heading "Data Tables" for underlying data)

Data Sources and Notes

- 1. IMLS Investments: Non-Federal Contribution figures for Grants to States based on yearly figures rounded to the nearest \$10,000. Federal funding data for "Grants to States, Libraries," are from the IMLS Applications and Awards Management System (AAMS). Data about number of projects for "Grants to States, Libraries" are from the State Program Report (SPR) system. "Non-Federal Contributions" for "Grants to States, Libraries" are as reported in state/territory Financial Status Reports (FSR) via hardcopy for FY 2011-2013 and in the SPR system for FY 2014-2015. Data about "Competitive Awards to Museums & Libraries" are from IMLS AAMS.
- 2. Grants to State Library Administrative Agencies (SLAA): "Grants to States Awards (LSTA)" data are from IMLS AAMS. For more information about the IMLS Grants to States Program visit: https://www.imls.gov/grants/grants-states. The statutory "maintenance of effort" requirement helps ensure that federal support results in an increased level of library services within the state and that federal dollars do not replace state support over time. Data described in "Grants to States Project Objectives" and "Grants to States Project Awards by Grantee Library Type" charts were reported by states/territories in the SPR system. The majority of states reported this data through the online SPR system beginning in FY 2014; 17 states reported FY 2013 data through this system during its piloting phase. Texas did not participate in this pilot. Focal areas are associated with project goals. Definitions of SPR Focal Areas are:
 - Institutional Capacity: Add, improve or update a library function or operation in order to further its effectiveness.
 - Information Access: Improve users' access to information.
 - Lifelong Learning: Improve users' knowledge or abilities beyond basic access to information.
 - Human Services: Improve users' ability to apply information that furthers their personal, family or household circumstances.
 - Employment and Economic Development: Improve users' ability to apply information that furthers the status of their jobs and/or businesses.
 - Civic Engagement: Improve users' ability to engage in their communities.
- 3. **Competitive Awards to Museums and Libraries**: Data are from IMLS AAMS, for more information visit: https://www.imls.gov/grants. For more information on National Medal for Museum and Library Service, see https://www.imls.gov/issues/national-initiatives/national-museum-and-library-service.
- 4. All Organizations Receiving Competitive Awards: Data are from IMLS AAMS, for more information about competitive awards visit: https://www.imls.gov/grants.
- Other Museum-Related Programs: Data are from reports to IMLS from the operators of the CAP and MAP programs. For more information on the MAP program visit: https://www.imls.gov/grants/available/museum-assessment-program-map. For more information on the CAP program visit: https://www.imls.gov/grants/available/collections-assessment-program-cap.
- 6. **Map data**: "Public Library Outlet" locations are from the FY 2014 Public Libraries Survey (PLS). "Libraries & Museums Receiving Awards or Support, FY 2011 FY 2016" are from IMLS AAMS. Data on "LSTA Grants to States" are from SPR.

Data Tables

Grants to States Awards (LSTA): FY 2011-2016

FY 2011	FY 2012	FY 2013	FY 2014	FY 2015	FY 2016
\$10.61 million	\$10.39 million	\$9.96 million	\$10.51 million	\$10.67 million	\$10.95 million

Grants to States Project Award Objectives: FY 2014-2015

Percentage of projects that include the selected focus area (categories are not mutually exclusive and may sum to greater than 100%)

Human	Economic	Civic	Institutional	Information	Lifelong
Services	Development	Engagement	Capacity	Access	Learning
2%	5%	1%	6%	26%	59%

Grants to States Project Awards by Grantee Library Type: FY 2011-2015 Percentage of projects that are administered at the selected library type

Public		Special	Academic	School	Other
Library	SLAA	Library	Library	Library	Library
62%	23%	1%	13%	0%	3%

Geographic Distribution of IMLS Funds in Texas

Number of public library outlets

Public Library Outlets Count	881
------------------------------	-----

Number of counties receiving LSTA Grants to States resources

Up to \$50,000	199
\$50,001 - \$100,000	21
\$100,001 - \$250,000	20
Over \$250,000	14

Number of recipients of library and museum awards or support

Up to \$50,000	21
\$50,001 - \$100,000	8
\$100,001 - \$250,000	31
Over \$250,000	15