Virginia

Institute of Museum and Library Services Funding Report: FY 2011 - 2016

The Institute of Museum and Library Services (IMLS) helps ensure that all Americans have access to museum, library, and information services. IMLS is an independent grantmaking agency and the primary source of federal support for the nation's approximately 123,000 libraries and 35,000 museums. The agency supports innovation, lifelong learning, and entrepreneurship, enabling museums and libraries to deliver services that make it possible for communities and individuals to thrive.

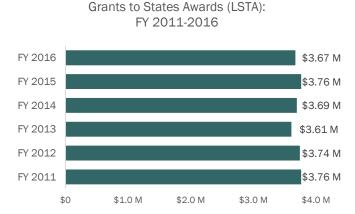
IMLS Investments

IMLS Investments: FY 2011-2016

	# Projects or Awards	Federal Funding	% of Federal \$	Non-Federal Contribution \$	Total \$
Grants to States, Libraries	103 *	\$22,242,546	65%	\$73,950,000 *	\$96,192,546
Competitive Awards to Museums & Libraries	52	\$11,882,517	35%	\$7,252,854	\$19,135,371
Total	155	\$34,125,063	100%	\$81,202,854	\$115,327,917

^{*} FY 2016 data for the Grants to States, Libraries count of projects and non-federal contribution are not yet available. Figures shown here only include FY 2011-2015.

Grants to State Library Administrative Agencies

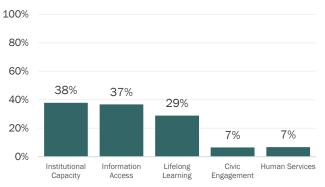


The Library Grants to States Program, supported by the Library Services and Technology Act (LSTA), is IMLS's largest program and provides grants to every state using a population-based formula. State Library Administrative Agencies (SLAAs) provide IMLS with a five-year plan and use subawards and statewide projects to improve library services.

In FY 2014, IMLS's \$3.69 million grant to the SLAA leveraged approximately \$16.80 million in support from the state that year for library services through the SLAA.

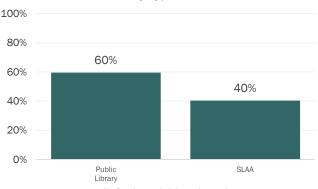
Between FY 2013-2015, approximately one-third of Virginia's projects focused on improving patrons' information access (37%), libraries' institutional capacity (38%), and patrons' lifelong learning (29%), including formal education, general knowledge, and skills. Over half (60%) of these projects were administered at public libraries.





% of projects that include the focus area (Not mutually exclusive, percentage may sum to greater than 100%.)

Virginia Grants to States Project Awards by Grantee Library Type: FY 2011-2015



% of projects administered at each type

Competitive Awards to Museums and Libraries

IMLS administers competitive grant programs that help museums and libraries offer learning experiences, support community and civic engagement, care for collections, and provide digital access to content. More than \$11.8 million was awarded through 52 grants to libraries and museums in Virginia in FY 2011-2016, including three National Medals for Museum and Library Service.

Competitive Awards: FY 2011-2016

Sector	# of Awards	Federal \$	% of Federal \$	Non-Federal Contribution \$	Total \$
Libraries	15	\$3,211,790	27%	\$1,136,757	\$4,348,547
Museums	37	\$8,670,727	73%	\$6,116,097	\$14,786,824
Total	52	\$11,882,517	100%	\$7,252,854	\$19,135,371

All Organizations Receiving Competitive Awards

For details about each award, see the Awarded Grants Search at https://www.imls.gov/grants/awarded-grants

- Amazement Square Museum—Lynchburg, VA
- American Association of Museums-Arlington, VA
- Association of Children's Museums—Arlington, VA
- Chrysler Museum of Art—Norfolk, VA
- City of Portsmouth-Portsmouth, VA
- City of Richmond—Richmond, VA
- Colonial Williamsburg Foundation—Williamsburg, VA
- Corp for Jefferson's Poplar Forest-Forest, VA
- George Mason University—Fairfax, VA
- Hampton University—Hampton, VA
- Lewis Ginter Botanical Garden, Inc.—Richmond, VA
- Mariner's Museum—Newport News, VA
- Maymont Mansion—Richmond, VA
- Monticello, Thomas Jefferson Foundation—Charlottesville, VA

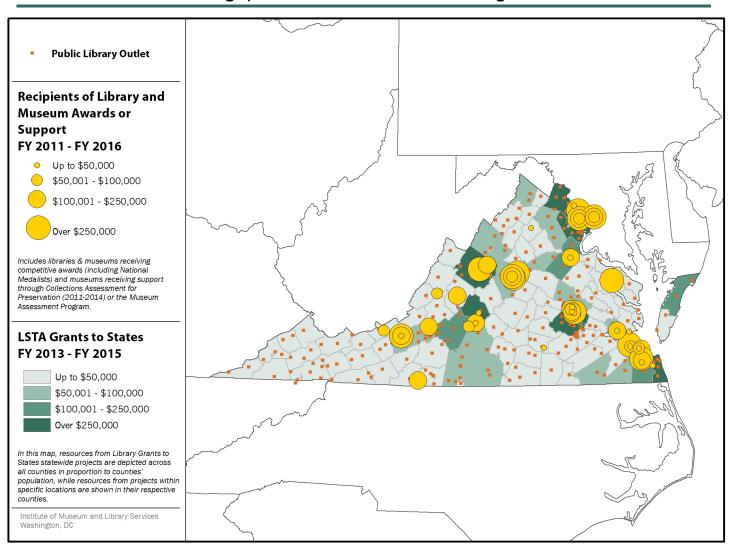
- National Art Education Association—Reston, VA
- Old Dominion University Research Foundation—Norfolk, VA
- Park View High School Library Media Center—Sterling, VA
- Rappahannock Historical Society Inc.—Washington, VA
- Science Museum of Virginia—Richmond, VA
- Sweet Briar College—Sweet Briar, VA
- University of Virginia—Charlottesville, VA
- Virginia Association of Museums—Richmond, VA
- Virginia Department of Military Affairs—Blackstone, VA
- Virginia Library Association—Virginia Beach, VA
- Virginia Museum of Fine Arts—Richmond, VA
- Virginia Polytechnic Institute and State University—Blacksburg, VA

Museum Assessment Programs

IMLS funds two museum assessment programs benefiting thousands of primarily small and medium-sized museums. First offered in 1981, the Museum Assessment Program (MAP) helps museums strengthen operations, plan for the future, and meet professional standards. The Collections Assessment for Preservation (CAP) program, initially launched in 1990, provides museums with an analysis of the condition of their collections and building systems to improve the long term care of these community resources. The Virginia museums participating in MAP or CAP since FY 2011 are:

- AMA Museum and Alumni House—Fort Defiance, VA
- Birthplace of Country Music—Bristol, VA
- Black History Museum and Cultural Center of Virginia—Richmond, VA
- C&O Railway Heritage Center-Clifton Forge, VA
- Casemate Museum—Fort Monroe, VA
- Cherry Hill Farm—Falls Church, VA
- City of Newport News Historic Sites—Newport News, VA
- Eleanor D. Wilson Museum —Roanoke, VA
- George C. Marshall Research Foundation—Lexington, VA
- George Washington Masonic National Memorial—Alexandria, VA
- Giles County Historical Society—Pearisburg, VA
- Hermitage Museum & Gardens—Norfolk, VA
- Historic Sandusky Lynchburg College—Lynchburg, VA
- Kluge-Ruhe Aboriginal Art Collection—Charlottesville, VA
- Martinsville-Henry County Heritage Center and Museum— Martinsville, VA

- Peninsula Fine Arts Center—Newport News, VA
- Radford University Art Museum—Radford, VA
- Reynolds Homestead—Critz, VA
- Stabler-Leadbeater Apothecary Museum—Alexandria, VA
- Taubman Museum of Art—Roanoke, VA
- The Menokin Foundation—Warsaw, VA
- · Thomas Jefferson's Poplar Forest-Forest, VA
- University of Mary Washington Art Galleries—Fredericksburg, VA
- Virginia Institute of Marine Sciences Nunnally Ichthyology Collection—Gloucester Point, VA
- Virginia Museum of Transportation—Roanoke, VA
- Washington Heritage Museums—Fredericksburg, VA
- Woodrow Wilson Presidential Library & Museum-Staunton, VA



Geographic Distribution of IMLS Funds in Virginia (see below heading "Data Tables" for underlying data)

Data Sources and Notes

- 1. IMLS Investments: Non-Federal Contribution figures for Grants to States based on yearly figures rounded to the nearest \$10,000. Federal funding data for "Grants to States, Libraries," are from the IMLS Applications and Awards Management System (AAMS). Data about number of projects for "Grants to States, Libraries" are from the State Program Report (SPR) system. "Non-Federal Contributions" for "Grants to States, Libraries" are as reported in state/territory Financial Status Reports (FSR) via hardcopy for FY 2011-2013 and in the SPR system for FY 2014-2015. Data about "Competitive Awards to Museums & Libraries" are from IMLS AAMS.
- 2. Grants to State Library Administrative Agencies (SLAA): "Grants to States Awards (LSTA)" data are from IMLS AAMS. For more information about the IMLS Grants to States Program visit: https://www.imls.gov/grants/grants-states. The statutory "maintenance of effort" requirement helps ensure that federal support results in an increased level of library services within the state and that federal dollars do not replace state support over time. Data described in "Grants to States Project Objectives" and "Grants to States Project Awards by Grantee Library Type" charts were reported by states/territories in the SPR system. The majority of states reported this data through the online SPR system beginning in FY 2014; 17 states reported FY 2013 data through this system during its piloting phase. Virginia participated in the piloting of the SPR in FY 2013. Focal areas are associated with project goals. Definitions of SPR Focal Areas are:
 - Institutional Capacity: Add, improve or update a library function or operation in order to further its effectiveness.
 - Information Access: Improve users' access to information.
 - Lifelong Learning: Improve users' knowledge or abilities beyond basic access to information.
 - Human Services: Improve users' ability to apply information that furthers their personal, family or household circumstances.
 - · Employment and Economic Development: Improve users' ability to apply information that furthers the status of their jobs and/or businesses.
 - Civic Engagement: Improve users' ability to engage in their communities.
- 3. Competitive Awards to Museums and Libraries: Data are from IMLS AAMS, for more information visit: https://www.imls.gov/grants. For more information on National Medal for Museum and Library Service, see https://www.imls.gov/issues/national-initiatives/national-museum-and-library-service.
- 4. All Organizations Receiving Competitive Awards: Data are from IMLS AAMS, for more information about competitive awards visit: https://www.imls.gov/grants.
- Other Museum-Related Programs: Data are from reports to IMLS from the operators of the CAP and MAP programs. For more information on the MAP program visit: https://www.imls.gov/grants/available/museum-assessment-program-map. For more information on the CAP program visit: https://www.imls.gov/grants/available/collections-assessment-program-cap.
- 6. **Map data**: "Public Library Outlet" locations are from the FY 2014 Public Libraries Survey (PLS). "Libraries & Museums Receiving Awards or Support, FY 2011 FY 2016" are from IMLS AAMS. Data on "LSTA Grants to States" are from SPR.

Data Tables

Grants to States Awards (LSTA): FY 2011-2016

FY 2011	FY 2012	FY 2013	FY 2014	FY 2015	FY 2016
\$3.76 million	\$3.74 million	\$3.61 million	\$3.69 million	\$3.76 million	\$3.67 million

Grants to States Project Award Objectives: FY 2013-2015

Percentage of projects that include the selected focus area (categories are not mutually exclusive and may sum to greater than 100%)

Human	Economic	Civic	Institutional	Information	Lifelong
Services	Development	Engagement	Capacity	Access	Learning
7%	0%	7%	38%	37%	29%

Grants to States Project Awards by Grantee Library Type: FY 2011-2015 Percentage of projects that are administered at the selected library type

Public		Special	Academic	School	Other
Library	SLAA	Library	Library	Library	Library
60%	40%	0%	0%	0%	0%

Geographic Distribution of IMLS Funds in Virginia Number of public library outlets

Public Library Outlets Count 379

Number of counties receiving LSTA Grants to States resources

Up to \$50,000	96
\$50,001 - \$100,000	18
\$100,001 - \$250,000	8
Over \$250,000	11

Number of recipients of library and museum awards or support

Up to \$50,000	14
\$50,001 - \$100,000	8
\$100,001 - \$250,000	18
Over \$250,000	12